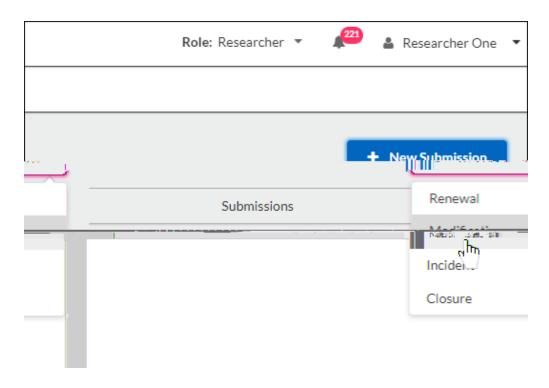
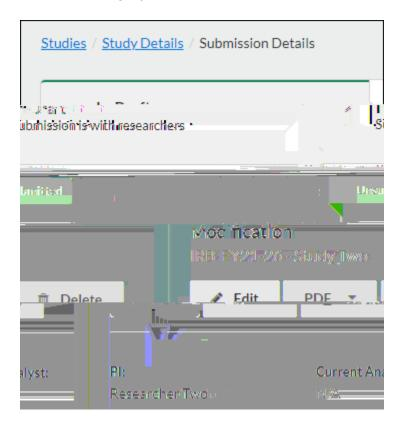
Creating a Modification Submission



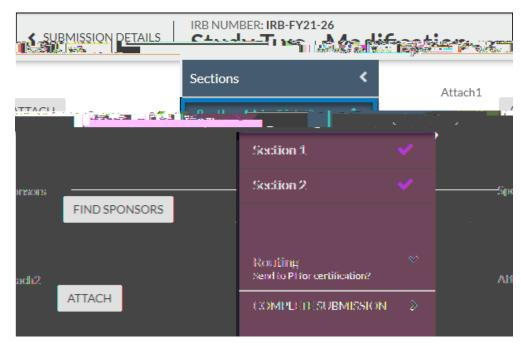
Click **Edit** to begin you modification submission.



Filling Out Your Modification Submission

Filling out your modification is similar to your initial submission with a few differences.

• Some sections are modification specific and are designed to show reviewers what changes have been made.



• The other sections come from the approved Initial Submission, and where the modifications are made. A Modification is a request for changes, these changes do not go into effect until a Modification has been approved.

When you have made appropriate modifications, click Complete Submission.